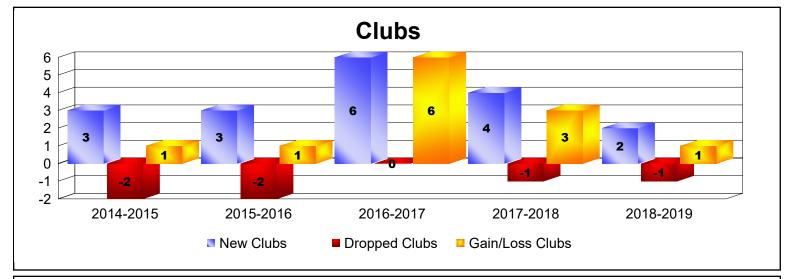
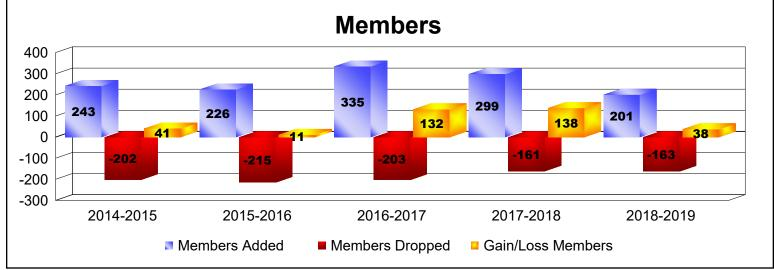
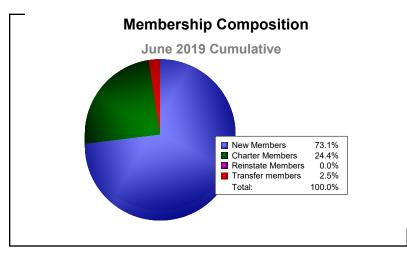
District E 3

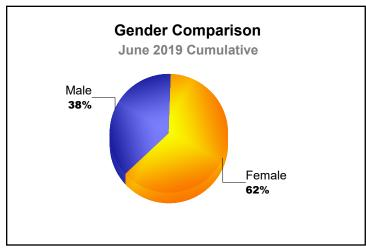
As of June 2019 Cumulative

Year	New Clubs	Dropped Clubs	Gain/ Loss Clubs	New Members	Charter Members	Reinstate Members	Transfer Members	Total Member Added	Total Members Dropped	Gain/ Loss Members
2014-2015	3	-2	1	149	82	7	5	243	-202	41
2015-2016	3	-2	1	148	73	3	2	226	-215	11
2016-2017	6	0	6	178	142	0	15	335	-203	132
2017-2018	4	-1	3	197	99	0	3	299	-161	138
2018-2019	2	-1	1	147	49	0	5	201	-163	38
Average	4	-1	2	164	89	2	6	261	-189	72









MBR0065 Page 1 of 1 10/23/2019 1:29:24PM